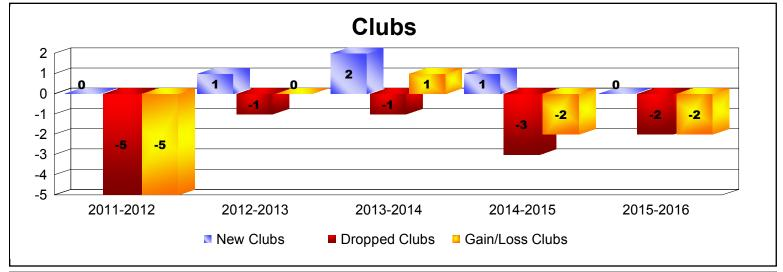
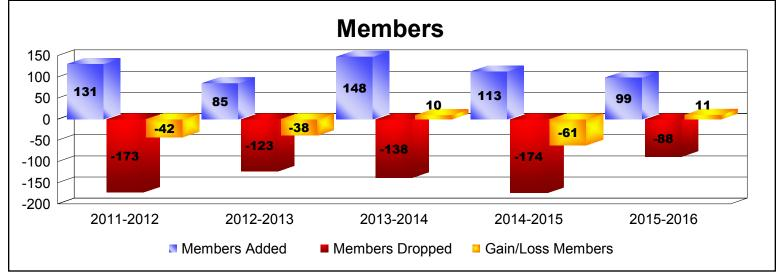
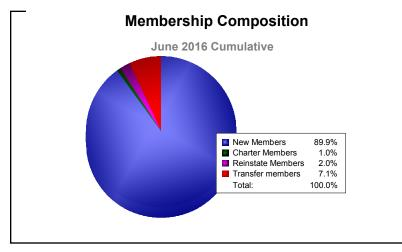
District 7 N

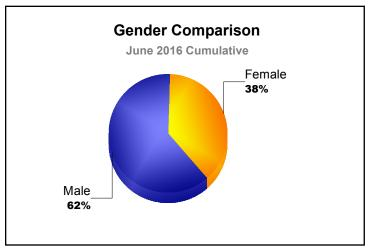
As of June 2016 Cumulative

Year	New Clubs	Dropped Clubs	Gain/ Loss Clubs	New Members	Charter Members	Reinstate Members	Transfer Members	Total Member Added	Total Members Dropped	Gain/ Loss Members
2011-2012	0	-5	-5	107	0	22	2	131	-173	-42
2012-2013	1	-1	0	53	25	3	4	85	-123	-38
2013-2014	2	-1	1	95	46	7	0	148	-138	10
2014-2015	1	-3	-2	63	32	4	14	113	-174	-61
2015-2016	0	-2	-2	89	1	2	7	99	-88	11
Average	1	-2	-2	81	21	8	5	115	-139	-24









MBR0065 Page 1 of 1 9/15/2016 10:45:52AM